## FEAS Exchanges Factsheet Q2



## FEAS Member Exchanges

Amman Stock Exchange

Armenia Securities Exchange

Astana International Exchange

Athens Stock Exchange

**B**elarusian Currency and Stock Exchange

**B**oursa Kuwait

**B**ucharest Stock Exchange

Cyprus Stock Exchange

Damascus Securities Exchange

**E**gyptian Exchange

Iran Fara Bourse

Iraq Stock Exchange

Kazakhstan Stock Exchange

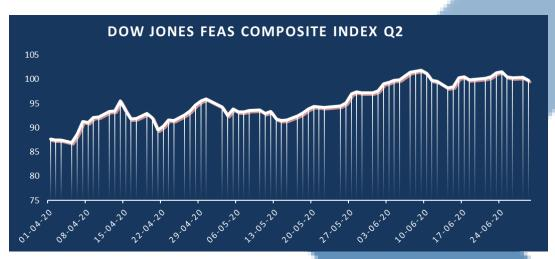
Muscat Securities Market

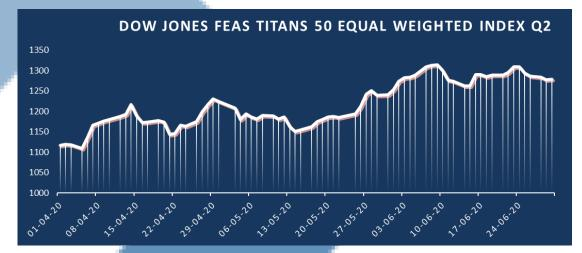
Palestine Exchange

Republican Stock Exchange Toshken

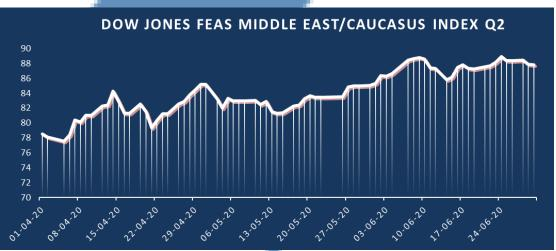
**T**ehran Stock Exchange

Dow Jones FEAS Indices Performance								
Min Max Q2 open Q2 close Cha								
Dow Jones FEAS Composite Index	86.89	101.86	87.68	89.07	1	1.6%		
Dow Jones FEAS Titans 50 Equal Weighted Index	1108.73	1313.87	1117.1	1278.75	1	14.5%		
Dow Jones FEAS Southeast Europe Index	101.4	130.86	101.4	123.27	1	21.6%		
Dow Jones FEAS Middle East/Caucasus Index	77.58	88.91	78.54	87.84	1	11.8%		





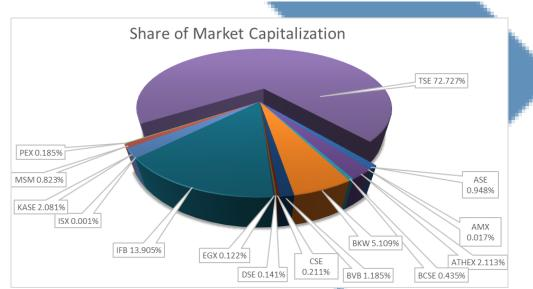




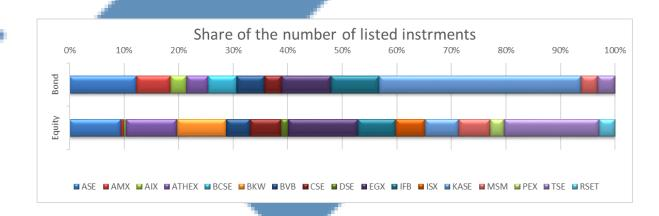
FEAS Members Indices	s Performano	ce	
	Q2 open	Q2 close	Change
Amman Stock Exchange	1668.18	1603.04	<b>-3.9</b> %
Armenia Securities Exchange	-	-	-
Astana International Exchange	-	-	-
Athens Stock Exchange	628.25	638.9	<b>1.7%</b>
Belarusian Currency and Stock Exchange	-	-	-
Boursa Kuwait	3946.73	4184.44	<b>6.0%</b>
Bucharest Stock Exchange	1196.49	1296.65	<b>1</b> 8.4%
Cyprus Stock Exchange	49.51	49.33	<b>-</b> 0.4%
Damascus Securities Exchange	6101.21	7671.06	<b>1</b> 25.7%
Egyptian Exchange	10554.04	10764.59	<b>1</b> 2.0%
Iran Fara Bourse	10286.7	16516.8	<b>1</b> 60.6%
Iraq Stock Exchange	413.52	434.94	<b>1</b> 5.2%
Kazakhstan Stock Exchange	2274.98	2343.21	<b>1</b> 3.0%
Muscat Securities Market	3539.46	3516	<b>-</b> 0.7%
Palestine Exchange	498.9	470.78	<b>-</b> 5.6%
Tehran Stock Exchange	878101	1546845.4	<b>?</b> 76.2%
RSE Toshkent	613.35	631.01	<b>1</b> 2.9%

	<b>FEAS Members Activity</b>		
	Q2 oper	n Q2 close	Change
Market Capitalization	mln EUR 1104	1028.924 16524	23.267 🛖 49.7%
Equity traded value	mIn EUR 4976	53.04213 71528	.76996 🛖 43.7%
Equity number of deals	thousand 42	2243.096 484	59.805 🧌 14.7%
Fixed income traded value	mIn EUR 6591	L.357895 42464	.14598 🛖544.2%
Bond number of deals	thousand	49.612	34.969 🌵-29.5%
Number of Listed Equity		1921	1926 🧌 0.3%
Number of Listed Bonds		1433	1428 🤟 -0.3%

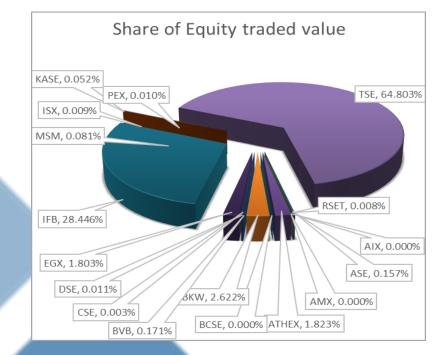
FEAS Members I	Market ca	apitalizatio	on
	mln EUR	Q2 open	Q2 close Change
Amman Stock Exchange		17028.8	15671.4 🖖 -8.0%
Armenia Securities Exchange		285.0	277.9 🤟 -2.5%
Astana International Exchange		40.7	0.0 🍑 -100.0%
Athens Stock Exchange		34362.7	34911.7 🛖 1.6%
Belarusian Currency and Stock Exchange		11109.0	7181.0 🖖 -35.4%
Boursa Kuwait		84244.1	84417.2 🛖 0.2%
Bucharest Stock Exchange		18508.6	19575.8 🛖 5.8%
Cyprus Stock Exchange		3574.8	3487.3 🖖 -2.4%
Damascus Securities Exchange		1954.4	2322.9 🛖 18.9%
Egyptian Exchange		33343.3	2009.4 🤟 -94.0%
Iran Fara Bourse		142215.1	229767.0 🏚 61.6%
Iraq Stock Exchange		11.7	12.1 🛖 3.8%
Kazakhstan Stock Exchange		33469.2	34382.1 🛖 2.7%
Muscat Securities Market		14040.4	13595.9 🖖 -3.2%
Palestine Exchange		3307.2	3055.6 🖖 -7.6%
Tehran Stock Exchange		706529.3	1201751.6 🛖 70.1%
RSE Toshkent		4.6	4.4 🖖 -3.7%

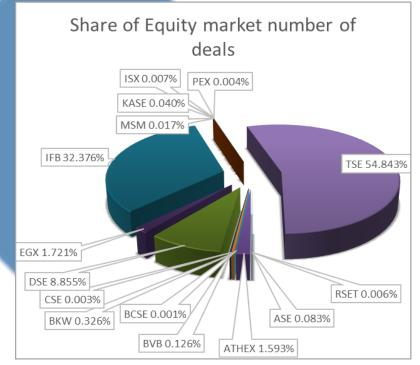


FEAS Members Number of Instruments									
	Number of Listed Equity			Number of Listed Bonds					
	Q2 open	Q2 close	change	Q2 open	Q2 close	change			
Amman Stock Exchange	188	181	-3.7%	183	175	-4.4%			
Armenia Securities Exchange	11	11	0.0%	87	90	<b>3.4</b> %			
Astana International Exchange	8	8	0.0%	31	41	<b>1</b> 32.3%			
Athens Stock Exchange	179	179	0.0%	56	57	1.8%			
Belarusian Currency and Stock Exchange	0	1	-	79	75	-5.1%			
Boursa Kuwait	174	173	<b>-</b> 0.6%	-	-	-			
Bucharest Stock Exchange	83	84	1.2%	73	72	-1.4%			
Cyprus Stock Exchange	111	109	<b>-</b> 1.8%	46	45	-2.2%			
Damascus Securities Exchange	27	27	<b>0.0%</b>	-	-	-			
Egyptian Exchange	246	246	0.0%	124	130	4.8%			
Iran Fara Bourse	129	133	<b>1</b> 3.1%	128	126	-1.6%			
Iraq Stock Exchange	103	104	1.0%	-	-	-			
Kazakhstan Stock Exchange	120	119	-0.8%	533	528	-0.9%			
Muscat Securities Market	111	111	0.0%	45	44	-2.2%			
Palestine Exchange	48	48	0.0%	-	-	-			
Tehran Stock Exchange	335	336	0.3%	48	45	-6.3%			
RSE Toshkent	48	56	<b>1</b> 6.7%	-	-	-			



FEAS Members Equity Market Performance									
	Tra	ded value (mln	Number of deals (thousand)						
	Q2 open	Q2 close Ch	nange	Q2 open	Q2 close chang	e			
Amman Stock Exchange	0.00	112.61	-	0	40.26 -				
Armenia Securities Exchange	0.00	0.00	-	0	0.001 -				
Astana International Exchange	3.53	0.00 🤟	-100.0%	0.45	0 🍑-100.0	%			
Athens Stock Exchange	958.37	1304.18 🥎	36.1%	628.23	771.96 🦣 22.9%	6			
Belarusian Currency and Stock Exchange	0.15	0.21 🥎	45.1%	0.14	0.3 🦍 114.39	%			
Boursa Kuwait	2218.46	1875.15 🤟	-15.5%	175.593	157.994 🤟 -10.09	%			
Bucharest Stock Exchange	179.66	122.23 🖖	-32.0%	72.6	61.27 🤟 -15.69	%			
Cyprus Stock Exchange	2.72	2.20 🖖	-19.3%	2.3	1.66 🖖 -27.89	%			
Damascus Securities Exchange	1.23	7.56 🥎	513.3%	461	4291 🦣 830.89	%			
Egyptian Exchange	1128.86	1289.58 🥎	14.2%	604.79	833.77 🦣 37.9%	6			
Iran Fara Bourse	15839.30	20347.14 🥎	28.5%	17408.55	15689.27 🖖 -9.9%	ó			
Iraq Stock Exchange	1.12	6.25 🥎	455.3%	0.407	3.176 🦣 680.39	%			
Kazakhstan Stock Exchange	32.62	37.50 🥎	14.9%	13.75	19.19 🦣 39.6%	6			
Muscat Securities Market	59.58	58.14 🤟	-2.4%	9.95	8.14 🤟 -18.29	%			
Palestine Exchange	0.00	7.16	-	0	1.9 -				
Tehran Stock Exchange	29337.37	46353.06 🥎	58.0%	22863	26577 🦍 16.2%	6			
RSE Toshkent	0.07	5.80 🥎	8656.9%	2.336	2.914 🦍 24.7%	6			





FEAS Members Bond Market Performance							
	Tradeo	Traded value (mln EUR)			Number of deals (thousand)		
	Q2 open	Q2 close	Change	Q2 open	Q2 close	C	Change
Amman Stock Exchange	0.00	0.15 -		0.000	0.010	-	
Armenia Securities Exchange	26.71	22.17 🖣	-17.0%	0.279	0.222	4	-20.4%
Astana International Exchange	0.56	0.00 🖣	-100.0%	0.010	0.000	4	-100.0%
Athens Stock Exchange	10.11	105.02 🖣	938.9%	1.350	1.180	4	-12.6%
Belarusian Currency and Stock Exchange	106.89	580.03 🖣	442.6%	0.210	0.340	1	61.9%
Boursa Kuwait	-	-	-	-	-	-	
Bucharest Stock Exchange	3.31	5.76 🖣	74.1%	0.160	0.120	•	-25.0%
Cyprus Stock Exchange	0.02	0.89 🜓	4736.8%	0.030	0.040	1	33.3%
Damascus Securities Exchange	-	-	-	-	-	-	
Egyptian Exchange	2447.32	14772.58 🖣	503.6%	0.682	0.226	4	-66.9%
Iran Fara Bourse	1884.86	18814.29 🜓	898.2%	43.510	31.330	4	-28.0%
Iraq Stock Exchange	-	-	-	-	-	-	
Kazakhstan Stock Exchange	1933.74	6819.06 🜓	252.6%	0.380	0.500	1	31.6%
Muscat Securities Market	0.24	30.69 🜓	12743.5%	0.001	0.001	-	
Palestine Exchange	-	-	-	-	-	-	
Tehran Stock Exchange	177.61	1313.52 🜓	639.6%	3.000	1.000	4	-66.7%
RSE Toshkent	-	-	-	-	-	-	

